

Tulsa Community College Special Meeting of the Board of Regents

MINUTES

The regular meeting of the Board of Regents of Tulsa Community College was held on **April 16, 2020, at 8:30 a.m. by video webinar and audio teleconference.** (In addition to the minutes, the recording will be retained by the office of the President in accordance with the College's Records Retention Policy.)

Board Members Present: Robin Ballenger (video), Samuel Combs (video), Paul

Cornell (video), Caron Lawhorn (video), Ronald Looney (audio), William McKamey (video), and Wesley Mitchell

(video)

Board Members Absent: None

Others Present: President Goodson

Executive Assistant for the Board

College Administrators
College Legal Counsel

Faculty Staff

CALL TO ORDER

Chairperson Combs called the meeting to order at 8:35 a.m.

President Goodson confirmed compliance with the Open Meetings Act.

President Goodson commented on the special meeting format and recent state legislation authorizing webinar and teleconference formats for meetings of public bodies pertaining to the Open Meetings Act.

- The Zoom webinar link and toll-free phone numbers were made accessible by the general public.
- In the event of loss in audio/visual or loss of a quorum, steps will be taken to recover audio/visual capabilities for up to 30 minutes. If unsuccessful, a special meeting will reconvene at another time with requisite notice.

- All votes will be publicly cast and recorded by roll call vote.
- Attendees have access to view the Board meeting, but will not be able to interact with the Board unless called upon, at which case the webinar host will promote the speaker to the panel.
- The meeting is being recorded.

ROLL CALL

The assistant called the roll and the meeting proceeded with a quorum.

APPROVAL OF THE MINUTES

A **motion** was made by Regent Cornell and seconded by Regent Mitchell to approve the minutes for the regular meeting of the Tulsa Community College Board of Regents held on Thursday, February 20, 2020 as presented. The Chair called for a vote. The motion carried **unanimously** by **roll call** vote.

CARRYOVER ITEMS

There were no carryover items.

NOMINATING COMMITTEE REPORT

Presented by Regent Combs

Chairperson Combs appointed Paul Cornell to Chair the Nominating Committee that will select the Chair, Vice Chair, and Secretary of the Board of Regents for Fiscal Year 2021. Regents Robin Ballenger and Ronald Looney will serve with Mr. Cornell as members of the Nominating Committee. The Committee will present their recommendation to the Board at the June 2020 Board meeting. Each member agreed to their appointments. No vote was needed.

ACADEMIC AFFAIRS AND STUDENT SUCCESS COMMITTEE REPORT

Presented by Regent Mitchell

1. Overview of Committee Meeting Topics

Regent Mitchell presented a dashboard highlighting several topics from the committee meeting on April 9, 2020.

 Regent Mitchell acknowledged faculty, staff, and students' commendable efforts in continuing coursework during the COVID-19 pandemic.

2. Recommendation for Approval of Changes in Academic Programs

The Committee recommended approval of the following curriculum changes.

- AAS Paralegal suspend program
- AS Business modify program

A **motion** was made by Regent Cornell and seconded by Regent Looney for approval of changes in academic programs. The motion carried **unanimously** by **roll call** vote.

(Attachment: Changes in Academic Programs)

PERSONNEL REPORT

Presented by President Goodson

1. Information Items

None

2. Consent Agenda

The personnel consent agenda was submitted for approval.

- Appointments of full-time faculty and full-time professional staff at a pay grade 18 and above made since the last meeting of the Board of Regents of Tulsa Community College.
- Retirements of full-time faculty and full-time professional staff submitted since the last meeting of the Board of Regents of Tulsa Community College.
- Resignations of full-time faculty and professional employees submitted since the last meeting of the Board of Regents of Tulsa Community College.

A **motion** was made by Regent Mitchell and seconded by Regent Ballenger to approve the personnel consent agenda. The Chair called for a vote. The motion carried **unanimously** by **roll call** vote.

(Attachment: Consent Agenda)

FACILITIES & SAFETY COMMITTEE REPORT

Presented by Regent McKamey

1. Overview of Committee Meeting Topics

Regent McKamey noted several updates discussed in the committee meeting on April 9, 2020.

- Major projects that were planned are being suspended pending the economic impacts to the College's budget. Projects that are funded by donors will proceed.
- The Facilities & Safety Committee dashboard was presented by Michael Siftar, Associate Vice President of Administrative Operations and Chief Technology Officer. (attached).

COMMUNITY RELATIONS COMMITTEE REPORT

Presented by Regent Lawhorn

Regent Lawhorn noted several updates discussed in the committee meeting on April 9, 2020.

1. Overview of Committee Meeting Topics

- The Committee discussed the College's response to the COVID-19 pandemic and the federal CARES Act and how it will benefit the College.
- Regent Lawhorn acknowledged Kari Shults and her team for regular communication with stakeholders during the COVID-19 pandemic.
- The Foundation has established a student emergency fund.

FINANCE, RISK AND AUDIT COMMITTEE REPORT

Presented by Regent Cornell

1. Purchase Item Agreements over \$50,000 - None

2. Recommendation for Approval to Proceed with Contractual Negotiations for the Food Home Project

The Committee recommended approval for Administration to proceed with contractual negotiations for the Food Home Project.

A motion was made by Regent Cornell and seconded by Regent Looney for approval for Administration to enter into contractual negotiations for the Food Home Project. The Chair called for a vote. The motion carried **unanimously** by **roll call** vote.

3. Monthly Financial Report

Chief Financial Officer, Mark McMullen, presented an overview of March revenues, expenses, cash management and accounts receivables.

- Changes in forecast are expected on future financial reports.
- State appropriations are in fluctuation and it is not yet known if the State will declare a revenue failure or if the College will get mid-year reductions.
- Tuition and fees for the spring semester short-term courses are likely to be negatively affected by the pandemic.

- Local appropriations should remain on track in the short term.
- Major purchases are being vetted to stabilize short-term cash flows.
- Vacant personnel positions are on hold and being evaluated on an individual basis.
- Cash position remains strong, but measures are being taken to maintain stability.

The Finance, Risk & Audit Committee recommended approval of the monthly financial report for February and March of 2020 as presented.

A **motion** was made by Regent Cornell and seconded by Regent Mitchell for approval for approval of the February and March 2020 financial statements. The Chair called for a vote. The motion carried **unanimously** by **roll call** vote.

(Attachment: Financials February and March 2020)

- General Counsel, Mackenzie Wilfong, commented on the federal CARES Act.
 - Provides specific stimulus / grant funds for colleges and universities throughout the country based upon the amount of pell-eligible students and who take courses in person not solely online.
 - Fifty percent is earmarked for emergency student grants. The College has not received funds at the time of this meeting.
 - Fifty percent is earmarked to offset campus operations and other concerns related to the pandemic. There is no timetable for the release or paperwork for this half of the stimulus package.
- Mark McMullen, CFO, commented that guidance from the Department of Education is pending on the type of emergencies approved for student grants.

EXECUTIVE COMMITTEE REPORT

Presented by Lindsay White, Sr. Strategy Advisor to the President

1. Recommendation for Approval of the Strategic Plan 2020-2025

- Ms. White acknowledged the Strategic Planning Committee.
- The College's Beliefs and Values serve as a framework for the new strategic plan.
- This strategic plan is designed to produce actions that sustain, improve, and build upon success through education.
- Faculty and employee engagement was a standard consideration during the development of the strategic plan.
- An amendment was suggested under "Everyone Can Learn" item B Engage in equity-minded practices that reduce achievement gaps. The amendment will reflect replacing the word "reduce" with "eliminate."

Administration recommended approval of the College's proposed Strategic Plan for 2020-2025.

A **motion** was made by Regent Mitchell and seconded by Regent Ballenger for approval of the 2020-2025 Strategic Plan as amended. The Chair called for a vote. The motion carried **unanimously** by **roll call** vote.

(Attachment: Strategic Plan Draft)

NEW BUSINESS

[Pursuant to Title 25 Oklahoma Statutes, Section 311(A)(9), "...any matter not known about or which could not have been reasonably foreseen prior to the time of posting." 24 hours prior to meeting]

There was none.

PERSONS WHO DESIRE TO COME BEFORE THE BOARD

Any person who desires to come before the Board shall notify the board chair or his or her designee in writing or electronically at least twelve (12) hours before the meeting begins. The notification must advise the chair of the nature and subject matter of their remarks and may be delivered to the president's office. All persons shall be limited to a presentation of not more than two minutes.

There were none.

PRESIDENT'S REPORT

Presented by President Goodson

President Goodson gave an overview of TCC's response to the COVID-19 Pandemic.

- Provost Angela Sivadon, Jenny Fields, Dean of Nursing, Debbie Batson, Dean of Allied Health, and Janet Pitt, Simulation Coordinator, helped collect and distribute personal protective equipment from the College's supplies to local hospitals.
- Faculty and students are successfully utilizing online and engaged learning in the midst of the pandemic.
- Robust college-wide communication includes a daily newsletter for students, faculty and employees; a COVID-19 website with student and employee resources; Supervisor and budget owners meetings are being held remotely each week; creation of "#tccvirtualcampus.
- Other areas of response include: provision of emergency funds and disbursements for student and staff in need; created the Inspire Hope emergency fund that has raised money for student emergencies; granted to emergency aid to 49 students and four staff members; Campus Police and facility managers remain on campus during the pandemic with increased security and protection protocols; only essential critical staff are on campus;

- ABM disinfection protocols; mail service protocols; IT operations continue; free wireless access for students.
- Academically, students are permitted to change their grade to "Pass" or "No Pass" in accordance with the Oklahoma State Regents for Higher Education policy; professors new to teaching online are invited to take a workshop option by Engaged Learning staff; created a plan to assign all online courses of faculty design support mentor to assist in adjusting design and engagement strategies to deal with additional students and to ensure quality matters guidelines are in place.
- President Goodson acknowledged the Oklahoma State Regents for Higher Education and Chancellor Johnson for guidance and support during this time.
- In accordance with the Pathways and Aspen principles, TCC has been accepted
 into the Institute for Evidence Based Changes Caring Campus Project. This
 program focuses on scaling up faculty, non-instructional behaviors practiced
 by our faculty whose success and retention rates are high. These behaviors are
 especially important to our underrepresented student populations in light of
 the pandemic.
- Promotion in Rank process will continue.
- Increasing the maximums for summer and fall courses online. All courses except face-to-face exceptions will have an online presence.
- Eighteen fully online degrees with several more almost fully online.
- Enrollment Management reconfigured services to be conducted remotely Admissions, Recruitment, New Student Orientation, Enrollment Services, Answer Centers, Call 2000, Financial Aid, Registrar, and International Student Services.
- The summer schedule will be fully remote.
- Student Affairs developed, implemented and assessed a student technology survey to identify the needs of students. Weekly mental health webinars include topics on stress management, yoga, depression, and mental health counselors via phone to connect students with community health resources.
- Created a walk-in advising room in Zoom to be open during multiple dates and times during the week.
- Assisted faculty and staff to access software at home that helps manage the remote operation.
- Planning remote commencement activities. All May graduates are invited to attend the December commencement ceremony.
- A chatbot is being utilized at no cost.
- Financial models developed multiple variables that impact declines in revenue and strategies to address the declines. Also monitoring stimulus packages and plans consistent with federal guidance.
- Human Resources regularly monitor changes in state and federal legislation to determine impact to our employees.

EXECUTIVE SESSION

[Proposed vote to go into executive session Pursuant to Title 25 Oklahoma Statutes, Section 307(B)(4), for confidential communications between a public body and its attorneys concerning pending litigation, investigations, claims or actions.]

A **motion** was made by Regent Ballenger and seconded by Regent Cornell for approval to recess the special meeting. The Chair called for a vote. The motion carried **unanimously** by **roll call** vote.

1. A confidential report was given by College Legal Counsel, Mackenzie Wilfong, concerning pending litigation, investigations and claims. No action was taken.

A **motion** was made by Regent Ballenger and seconded by Regent Mitchell for approval to reconvene the special meeting. The Chair called for a vote. The motion carried **unanimously** by **roll call** vote.

ADJOURNMENT

The meeting adjourned at 11:20 a.m.

Respectfully submitted,

Leigh B. Goodson

President & CEO

ATTEST:

Ronald Looney, Secretary Board of Regents

Samuel Combs, Chair Board of Regents

Tulsa Community College Changes in Academic Programs April 2020

Program		Description of Change
Program/Option Requirement Cha	anges	
Paralegal AAS	Suspend Program	Suspend program because of accreditation reasons. Data for academic years 11-12 through 17-18 show that 31.9% of AAS students are transferring to a four (4) year institution. Therefore, the AAS Paralegal and AA Paralegal Studies curriculum are largely duplicative. Removing the AAS Paralegal degree will allow for the AA Paralegal Studies to be the one pathway for students wanting to pursue a Paralegal Associate's Degree.
Business, AS		A statement put out by OU and OSU indicated that the math they prefer for Business Degrees is MATH 1483 Mathematics Functions and their Uses. As a result the program will change its math requirement from MATH 1513 Pre Calculus I to MATH 1483 Mathematics Functions and their Uses

ADDENDUM FOR PERSONNEL CONSENT ITEMS:

Items listed under Personnel Consent Items will be approved by one motion without discussion. If discussion on an item is desired, the item will be removed from the "Consent Agenda" and considered separately at the request of a Board member.

APPOINTMENT:

Julie Porterfield, Dean of Science West Campus June 1, 2020

Julie has earned her Bachelor of Science at the University of Oklahoma. She majored in Zoology with areas of concentrations in Anatomy and Physiology. While majoring in Zoology, she also minored in Psychology. Julie has also earned her Master of Education in Adult Education Management and Administration at Northwestern Oklahoma State University.

RETIREMENT:

Danny Stratton, Facilities Maintenance Manager Northeast Campus September 1, 2020

Salary: \$86,000

RESIGNATION:

Jan Clayton, Senior Presidential Fellow Conference Center May 31, 2020

TULSA COMMUNITY COLLEGE

FINANCIAL REPORT

MONTHS ENDING

FEBRUARY & MARCH 2020

TULSA COMMUNITY COLLEGE STATEMENT OF REVENUE AND EXPENDITURES COMPARISON FOR THE PERIOD ENDING FEBRUARY 29, 2020 AND FEBRUARY 28, 2019

	FEBRUARY FY20			F	EBRUARY FY19			
			Percent of			Percent of	•	Percent
	Budget	Year to date	Budget	Budget	Year to date	Budget	\$ Change	Change
Revenue								
Education & General								
State Appropriations	\$ 30,687,987		70.9%	\$ 28,472,980	\$ 20,580,098	72.3%	\$ 1,162,576	5.6%
Revolving Fund	2,443,055	2,556,721	104.7%	2,420,770	2,616,333	108.1%	(59,612)	-2.3%
Resident Tuition	31,303,381	. 28,872,805	92.2%	30,907,268	28,294,108	91.5%	578,697	2.0%
Non-Resident Tuition	2,389,331	. 2,366,660	99.1%	2,338,686	2,093,146	89.5%	273,514	13.1%
Student Fees	6,370,948	5,925,736	93.0%	6,492,984	5,740,680	88.4%	185,056	3.2%
Local Appropriations	44,331,250	20,300,000	45.8%	42,330,000	17,250,000	40.8%	3,050,000	17.7%
Total	\$ 117,525,952	\$ 81,764,596	69.6%	\$ 112,962,688	\$ 76,574,365	67.8%	\$ 5,190,231	6.8%
A conflict on Falance data								
Auxiliary Enterprises	4 575.00		10.40/	d coo coo	4 4 200 500	204.50/	d (4.400.405)	00.50/
Campus Store	\$ 575,000		13.4%	\$ 600,000	\$ 1,209,586	201.6%	\$ (1,132,406)	-93.6%
Student Activities	2,433,000		77.9%	2,509,935	1,875,285	74.7%	19,712	1.1%
Other Auxiliary Enterprises	5,650,750		73.4%	4,790,065	2,940,186	61.4%	1,207,013	41.1%
Total	\$ 8,658,750	\$ 6,119,376	70.7%	\$ 7,900,000	\$ 6,025,057	76.3%	\$ 94,319	1.6%
Restricted								
Institutional Grants	\$ 5,939,000	\$ 4,013,347	67.6%	\$ 5,978,380	\$ 3,691,667	61.8%	\$ 321,681	8.7%
State Student Grants	4,092,000		40.6%	3,241,460	1,795,166	55.4%	(135,125)	-7.5%
Total	\$ 10,031,000		56.6%	\$ 9,219,840	\$ 5,486,832	59.5%	\$ 186,556	3.4%
Total	ÿ 10,031,000	7 3,073,300	30.070	ÿ J,21J,640	γ	33.370	7 180,550	3.470
Capital								
Construction - State (295)	\$ 2,075,000	\$ 981,190	47.3%	\$ 1,325,000	\$ 671,606	50.7%	\$ 309,584	46.1%
Construction - Non State (483)	13,000,000		56.1%	10,000,000	2,846,370	28.5%	4,450,111	156.3%
Total	\$ 15,075,000		54.9%	\$ 11,325,000	\$ 3,517,976	31.1%	\$ 4,759,695	135.3%
			-	· · · · ·				
TOTAL REVENUE	\$ 151,290,702	\$ 101,835,032	67.3%	\$ 141,407,528	\$ 91,604,231	64.8%	\$ 10,230,802	11.2%
						· 		
Expenditures								
Education & General								
Instruction	\$ 48,696,335	\$ 26,949,978	57.3%	\$ 50,540,904	\$ 25,403,558	50.3%	\$ 1,546,420	6.1%
Public Service	689,779	77,837	11.3%	646,147	82,973	12.8%	(5,135)	-6.2%
Academic Support	20,291,648	11,037,946	52.6%	19,834,795	10,036,233	50.6%	1,001,713	10.0%
Student Services	11,691,336	6,426,695	51.7%	9,726,738	5,854,880	60.2%	571,814	9.8%
Institutional Support	12,795,834		81.0%	12,237,837	9,913,093	81.0%	575,735	5.8%
Operation/ Maintenance of Plant	15,760,627	11,000,717	69.2%	15,524,519	10,793,942	69.5%	206,775	1.9%
Tuition Waivers	4,400,000	3,592,380	81.6%	4,074,000	3,352,400	82.3%	239,979	7.2%
Scholarships	5,100,000		94.1%	4,795,000	4,437,384	92.5%	363,162	8.2%
Total	\$ 119,425,559	\$ 74,374,926	62.3%	\$ 117,379,940	\$ 69,874,463	59.5%	\$ 4,500,464	6.4%
Auxiliary Enterprises								
Campus Store	\$ 131,250	98,431	75.0%	\$ 131,350	\$ -	0.0%	\$ 98,431	-
Student Activities	4,513,000		39.7%	4,209,935	1,625,876	38.6%	164,939	10.1%
Other Auxiliary Enterprises	8,310,750	3,409,892	41.0%	4,658,715	2,791,079	59.9%	618,813	22.2%
Total	\$ 12,955,000	\$ 5,299,137	40.9%	\$ 9,000,000	\$ 4,416,955	49.1%	\$ 882,182	20.0%
Restricted	4 5000.000		67.00/	4 5 0 7 0 2 0 0	4 2705004	62.00/	4 202 225	7.60/
Institutional Grants	\$ 5,939,000		67.2%	\$ 5,978,380	\$ 3,706,031	62.0%		7.6%
State Student Grants	4,092,000		74.3%	3,241,460	3,115,385	96.1%	(75,805)	-2.4%
Total	\$ 10,031,000	\$ 7,027,847	70.1%	\$ 9,219,840	\$ 6,821,417	74.0%	\$ 206,430	3.0%
Capital								
Construction - State (295)	\$ 2,075,000	\$ 1,043,104	50.3%	\$ 1,325,000	\$ 361,757	27.3%	\$ 681,347	188.3%
Construction - State (255) Construction - Non State (483)	13,000,000		65.2%	10,000,000	1,911,148	19.1%	6,565,888	343.6%
Total	\$ 15,075,000		63.2%	\$ 11,325,000	\$ 2,272,905	20.1%	\$ 7,247,235	318.9%
10tai	Ţ 13,073,000	, 7 3,320,133	03.270	7 11,323,000	7 2,212,303	20.1/0	7 1,271,233	310.370
TOTAL EXPENDITURES	\$ 157,486,559	\$ 96,222,050	61.1%	\$ 146,924,780	\$ 83,385,739	56.8%	\$ 12,836,311	15.4%
	, , , , , , , , , , , , , , , , , , , ,			,,. 30	,,,		. , , , , , , , , , , , ,	

TULSA COMMUNITY COLLEGE EXPENDITURE SUMMARY BY CATEGORY

FOR THE PERIOD ENDING FEBRUARY 29, 2020 AND FEBRUARY 28, 2019 FFBRUARY FY20 FFBRUARY FY19

	FEBRUARY FY20			FEBRUARY FY19									
					Percent of					Percent of			Percent
		Budget	Υ	ear to date	Budget		Budget	Υ	ear to date	Budget		\$ Change	Change
EDUCATION AND GENERAL													
Salaries & Wages													
Faculty	\$	19,704,985	\$	11,031,808	56.0%	\$	18,078,150	\$	9,758,562	54.0%	\$	1,273,246	13.0%
Adjunct Faculty		10,100,000		5,999,067	59.4%		10,000,000		6,200,897	62.0%		(201,830)	-3.3%
Professional		11,847,285		7,708,606	65.1%		10,337,866		6,814,367	65.9%		894,239	13.1%
Classified Exempt		5,315,122		2,051,984	38.6%		4,955,733		2,179,039	44.0%		(127,055)	-5.8%
Classified Hourly		16,831,220		10,664,048	63.4%		15,693,153		9,972,890	63.5%		691,158	6.9%
TOTAL	\$	63,798,612	\$	37,455,513	58.7%	\$	59,064,902	\$	34,925,756	59.1%	\$	2,529,757	7.2%
	-		•					-					
Staff Benefits	\$	23,074,448	Ś	14,637,510	63.4%	\$	21,492,788	Ś	13,282,617	61.8%		1,354,894	10.2%
Professional Services		2,783,700	•	1,709,651	61.4%		2,848,500		1,548,348	54.4%		161,302	10.4%
Operating Services		17,107,400		9,408,555	55.0%		16,666,550		9,680,757	58.1%		(272,202)	-2.8%
Travel		586,400		338,538	57.7%		683,700		241,685	35.3%		96,853	40.1%
Utilities		1,700,000		968,295	57.0%		1,739,500		921,242	53.0%		47,053	5.1%
Tuition Waivers		4,400,000		3,592,380	81.6%		4,074,000		3,352,400	82.3%		239,979	7.2%
Scholarships		5,100,000		4,800,546	94.1%		4,795,000		4,437,384	92.5%		363,162	8.2%
Furniture & Equipment		875,000		1,463,938	167.3%		6,015,000		1,484,273	24.7%		(20,335)	-1.4%
TOTAL	\$	119,425,560	\$	74,374,926	62.3%	ς	117,379,940	\$	69,874,463	59.5%	\$	4,500,464	6.4%
TOTAL		113,423,300		74,374,320	02.570	<u>ب</u>	117,373,340		03,874,403	33.370	-	4,300,404	0.470
CANADUCCTORE													
CAMPUS STORE		424.250		00.434	75.00/					0.00/		00.424	400.00/
Bond Principal and Expense	_	131,250	_	98,431	75.0%			_	-	0.0%	_	98,431	100.0%
TOTAL	\$	131,250	\$	98,431	75.0%	\$		\$		0.0%	\$	98,431	100.0%
STUDENT ACTIVITIES													
Salaries & Wages													
Professional	\$	241,000	\$	173,088	71.8%	\$	220,000	\$	194,294	88.3%	\$	(21,205)	-10.9%
Classified Hourly		1,150,000		672,529	58.5%		1,100,000		579,564	52.7%		92,965	16.0%
Total Salaries & Wages	\$	1,391,000	\$	845,617	60.8%	\$	1,320,000	\$	773,857	58.6%	\$	71,760	9.3%
Staff Benefits	\$	592,000	\$	331,891	56.1%	\$	500,000	\$	303,349	60.7%	\$	28,541	9.4%
Professional Services		85,000		122,936	144.6%		90,000		32,682	36.3%		90,254	276.2%
Operating Services		545,000		362,898	66.6%		564,000		473,977	84.0%		(111,078)	-23.4%
Travel		70,000		25,419	36.3%		75,000		30,024	40.0%		(4,605)	-15.3%
Furniture & Equipment		1,780,000		102,054	5.7%		1,700,000		3,467	0.2%		98,587	2843.9%
Items for Resale		50,000		-	0.0%		51,000		8,520	16.7%		(8,520)	-100.0%
TOTAL	\$	4,513,000	\$	1,790,815	39.7%	\$	4,300,000	\$	1,625,876	37.8%	\$	164,939	10.1%
OTHER AUXILIARY ENTERPRISES													
Salaries & Wages													
Professional	\$	70,000	\$	65,524	93.6%	\$	60,000	\$	40,667	67.8%	\$	24,858	61.1%
Adjunct Faculty	Ψ.	200,000	Ψ.	198,646	99.3%	*	175,000	Ψ.	135,922	77.7%	Ψ.	62,724	46.1%
Classified Hourly		300,000		185,747	61.9%		300,000		199,871	66.6%		(14,124)	-7.1%
Total Salaries & Wages	\$	570,000	\$	449,917	78.9%	\$	535,000	\$	376,459	70.4%	\$	73,458	19.5%
Total Julatics & Wages	Ą	3,0,000	ب	773,317	70.570	ب	333,000	ب	3,0,433	70.470	ب	, 3,430	13.370
Staff Benefits	\$	100,000	\$	67,506	67.5%	¢	90,000	\$	54,787	60.9%	\$	12,719	23.2%
Professional Services	Y	500,000	Y	443,083	88.6%	Y	340,000	Y	252,781	74.3%	Ţ	190,303	75.3%
Operating Services		2,500,000		1,339,802	53.6%		1,550,000		1,073,050	69.2%		266,752	24.9%
Travel		100,000			35.5%		50,000		1,073,050	21.3%		· ·	24.9%
Utilities		-		35,531								24,882	
		650,000		396,813	61.0%		650,000		363,803	56.0%		33,009	9.1%
Scholarship & Refunds		10,000		7,793	77.9%		4,000		2,484	62.1%		5,309	213.7%
Bond Principal and Expense		1,115,000		514,981	46.2%		1,450,000		615,953	42.5%		(100,972)	-16.4%
Furniture & Equipment		2,764,750		154,465	5.6%		30,000		41,112	137.0%		113,353	275.7%
Items for Resale		1,000			0.0%		1,000		<u>-</u>	0.0%			0.0%
TOTAL	\$	8,310,750	\$	3,409,892	41.0%	\$	4,700,000	\$	2,791,079	59.4%	\$	618,813	22.2%
<u>CAPITAL</u>													
Construction - State (295)	\$	2,075,000	\$	1,043,104	50.3%	\$	1,325,000	\$	361,757	27.3%	\$	681,347	188.3%
Construction - Non State (483)		13,000,000		8,477,036	65.2%		10,000,000		1,911,148	19.1%		6,565,888	343.6%
TOTAL	\$	15,075,000	\$	9,520,139	63.2%	\$	11,325,000	\$	2,272,905	20.1%	\$	7,247,235	318.9%
			_										

TULSA COMMUNITY COLLEGE STATEMENT OF REVENUE AND EXPENDITURES COMPARISON FOR THE PERIOD ENDING MARCH 31, 2020 AND MARCH 31, 2019 MARCH FY20 MARCH FY19

		MARCH FY20			MARCH FY19			
			Percent of			Percent of		Percent
	Budget	Year to date	Budget	Budget	Year to date	Budget	\$ Change	Change
Revenue								
Education & General								
State Appropriations	\$ 30,687,987	\$ 24,040,334	78.3%	\$ 28,472,980	\$ 22,763,102	79.9%	\$ 1,277,232	5.6%
Revolving Fund	2,443,055	2,867,392	117.4%	2,420,770	2,886,010	119.2%	(18,618)	-0.6%
Resident Tuition	31,303,381	29,332,174	93.7%	30,907,268	28,441,688	92.0%	890,486	3.1%
Non-Resident Tuition	2,389,331	2,360,955	98.8%	2,338,686	2,068,062	88.4%	292,893	14.2%
Student Fees	6,370,948	6,091,012	95.6%	6,492,984	5,786,051	89.1%	304,961	5.3%
Local Appropriations	44,331,250	24,300,000	54.8%	42,330,000	23,250,000	54.9%	1,050,000	4.5%
Total	\$ 117,525,952	\$ 88,991,867	75.7%	\$ 112,962,688	\$ 85,194,913	75.4%	\$ 3,796,954	4.5%
Auxiliary Enterprises								
Campus Store	\$ 575,000	\$ 517,446	90.0%	\$ 600,000	\$ 1,414,023	235.7%	\$ (896,576)	-63.4%
Student Activities	2,433,000	1,931,964	79.4%	2,509,935	1,876,981	74.8%	54,983	2.9%
Other Auxiliary Enterprises	5,650,750	4,250,960	75.2%	4,790,065	2,971,360	62.0%	1,279,601	43.1%
Total	\$ 8,658,750	\$ 6,700,371	77.4%	\$ 7,900,000	\$ 6,262,364	79.3%	\$ 438,007	7.0%
Restricted								
Institutional Grants	\$ 5,939,000	\$ 4,282,451	72.1%	\$ 5,978,380	\$ 4,187,130	70.0%	\$ 95,321	2.3%
State Student Grants	4,092,000	3,015,918	73.7%	3,241,460	3,376,699	104.2%	(360,781)	-10.7%
Total	\$ 10,031,000	\$ 7,298,369	72.8%	\$ 9,219,840	\$ 7,563,829	82.0%	\$ (265,460)	-3.5%
Capital								
Construction - State (295)	\$ 2,075,000	\$ 1,088,379	52.5%	\$ 1,325,000	\$ 740,097	55.9%	\$ 348,282	47.1%
Construction - Non State (483)	13,000,000	7,762,376	59.7%	10,000,000	3,430,901	34.3%	4,331,475	126.2%
Total	\$ 15,075,000	\$ 8,850,755	58.7%	\$ 11,325,000	\$ 4,170,998	36.8%	\$ 4,679,757	112.2%
TOTAL REVENUE	\$ 151,290,702	\$ 111,841,361	73.9%	\$ 141,407,528	\$ 103,192,103	73.0%	\$ 8,649,259	8.4%
Expenditures Education & General Instruction Public Service Academic Support Student Services Institutional Support Operation/ Maintenance of Plant Tuition Waivers Scholarships Total Auxiliary Enterprises Campus Store Student Activities Other Auxiliary Enterprises Total Restricted Institutional Grants	\$ 48,696,336 689,779 20,291,648 11,691,336 12,795,834 15,760,627 4,400,000 5,100,000 \$ 119,425,560 \$ 131,250 4,513,000 8,310,750 \$ 12,955,000 \$ 5,939,000	\$ 30,740,329 91,930 12,334,397 7,260,493 11,793,572 12,581,152 4,190,655 4,812,163 \$ 83,804,692 \$ 98,431 1,992,080 3,627,813 \$ 5,718,324	65.2% 13.3% 58.9% 58.8% 91.1% 79.3% 95.2% 94.4% 70.2% 75.0% 44.1% 43.7% 44.1%	\$ 50,540,904 646,147 19,834,795 9,726,738 12,237,837 15,524,519 4,074,000 4,795,000 \$ 117,379,940 \$ 131,350 4,209,935 4,658,715 \$ 9,000,000 \$ 5,978,380	\$ 28,170,774 92,803 11,551,354 6,909,254 11,143,969 12,035,508 3,417,206 4,482,895 \$ 77,803,763 \$ - 1,837,236 3,163,381 \$ 5,000,616	55.7% 14.4% 58.2% 71.0% 91.1% 77.5% 83.9% 93.5% 66.3% 0.0% 43.6% 67.9% 55.6%		9.1% -0.9% 6.8% 5.1% 5.8% 4.5% 22.6% 7.3% 7.7%
State Student Grants	4,092,000	3,053,424	74.6%	3,241,460	3,128,954	96.5%	(75,530)	-2.4%
Total	\$ 10,031,000	\$ 7,310,794	72.9%	\$ 9,219,840	\$ 7,330,449	79.5%		-0.3%
	,,,,,,,,,,,	, ,,,,,,,,,,,,,,,,,,,,,,,,,,,,,,,,,,,,,		, 2,223,310	, ,,,,,,,,,,,,,,,,,,,,,,,,,,,,,,,,,,,,,		, (25,551)	
Capital Construction - State (295) Construction - Non State (483) Total	\$ 2,075,000 13,000,000 \$ 15,075,000	\$ 1,154,197 9,217,327 \$ 10,371,525	55.6% 70.9% 68.8%	\$ 1,325,000 10,000,000 \$ 11,325,000	\$ 447,819 2,846,370 \$ 3,294,190	33.8% 28.5% 29.1%	\$ 706,378 6,370,957 \$ 7,077,335	157.7% 223.8% 214.8%
TOTAL EXPENDITURES	\$ 157,486,560	\$ 107,205,335	68.1%	\$ 146,924,780	\$ 93,429,017	63.6%	\$ 13,776,318	14.7%

TULSA COMMUNITY COLLEGE EXPENDITURE SUMMARY BY CATEGORY FOR THE PERIOD ENDING MARCH 31, 2020 AND MARCH 31, 2019

MARCH FY20 MARCH FY19

	MARCH FY20			MARCH FY19									
					Percent of					Percent of			Percent
		Budget	Y	ear to date	Budget		Budget	<u> </u>	ear to date	Budget		\$ Change	Change
EDUCATION AND GENERAL													
Salaries & Wages													
Faculty	\$	19,704,985	\$	12,609,967	64.0%	\$	18,078,150	\$	11,162,383	61.7%	\$	1,447,585	13.0%
Adjunct Faculty		10,100,000		6,891,314	68.2%		10,000,000		7,139,180	71.4%		(247,866)	-3.5%
Professional		11,847,285		8,705,750	73.5%		10,337,866		7,647,916	74.0%		1,057,834	13.8%
Classified Exempt		5,315,122		2,313,079	43.5%		4,955,733		2,446,931	49.4%		(133,852)	-5.5%
Classified Hourly		16,831,220		12,030,594	71.5%		15,693,153		11,284,106	71.9%		746,488	6.6%
TOTAL	\$	63,798,612	\$	42,550,704	66.7%	\$	59,064,902	\$	39,680,516	67.2%	\$	2,870,188	7.2%
		,,-		,,		•	,,		,,-		•	,,	
Staff Benefits	\$	23,074,448	\$	16,626,645	72.1%	\$	21,492,788	\$	15,021,544	69.9%		1,605,101	10.7%
Professional Services	Ψ.	2,783,700	Ψ.	1,802,092	64.7%	Ψ.	2,848,500	Ψ.	1,760,940	61.8%		41,152	2.3%
Operating Services		17,107,400		10,355,786	60.5%		16,666,550		10,562,823	63.4%		(207,037)	-2.0%
Travel		586,400		393,628	67.1%		683,700		287,524	42.1%		106,104	36.9%
Utilities		1,700,000		1,058,300	62.3%		1,739,500		1,070,657	61.5%		(12,357)	-1.2%
Tuition Waivers													
		4,400,000		4,190,655	95.2%		4,074,000		3,417,206	83.9%		773,449	22.6%
Scholarships		5,100,000		4,812,163	94.4%		4,795,000		4,482,895	93.5%		329,268	7.3%
Furniture & Equipment		875,000		2,014,719	230.3%	_	6,015,000		1,519,658	25.3%	_	495,061	32.6%
TOTAL	\$	119,425,560	\$	83,804,692	70.2%	\$	117,379,940	\$	77,803,763	66.3%	\$	6,000,929	7.7%
CAMPUS STORE													
Bond Principal and Expense		131,250		98,431	75.0%		-			0.0%		98,431	100.0%
TOTAL	\$	131,250	\$	98,431	75.0%	\$	-	\$		0.0%	\$	98,431	100.0%
STUDENT ACTIVITIES													
Salaries & Wages													
Professional	\$	241,000	\$	196,084	81.4%	\$	220,000	\$	214,589	97.5%	\$	(18,505)	-8.6%
Classified Hourly	7	1,150,000	7	753,980	65.6%	Y	1,100,000	Y	662,222	60.2%	Y	91,758	13.9%
Total Salaries & Wages	\$	1,391,000	\$	950,064	68.3%	\$	1,320,000	\$	876,811	66.4%	\$	73,253	8.4%
Total Salaries & Wages	ڔ	1,391,000	ڔ	330,004	08.376	ڔ	1,320,000	ڔ	870,811	00.476	ڔ	73,233	0.470
Staff Benefits	\$	592,000	\$	274 679	62.20/	\$	F00 000	\$	242.057	60.00/	\$	20 721	8.9%
	Ş		Ş	374,678	63.3%	Ş	500,000	Ş	343,957	68.8%	Ş	30,721	
Professional Services		85,000		127,894	150.5%		90,000		33,942	37.7%		93,952	276.8%
Operating Services		545,000		405,428	74.4%		564,000		525,893	93.2%		(120,465)	-22.9%
Travel		70,000		31,963	45.7%		75,000		44,646	59.5%		(12,683)	-28.4%
Furniture & Equipment		1,780,000		102,054	5.7%		1,700,000		3,467	0.2%		98,587	2843.9%
Items for Resale		50,000			0.0%		51,000		8,520	16.7%		(8,520)	-100.0%
TOTAL	\$	4,513,000	\$	1,992,080	44.1%	\$	4,300,000	\$	1,837,236	42.7%	\$	154,845	8.4%
	· ·	_		_									
OTHER AUXILIARY ENTERPRISES													
Salaries & Wages													
Professional	\$	70,000	\$	82,791	118.3%	\$	60,000	\$	45,852	76.4%	\$	36,940	80.6%
Adjunct Faculty	•	200,000		233,344	116.7%		175,000	·	163,153	93.2%		70,192	43.0%
Classified Hourly		300,000		192,290	64.1%		300,000		232,870	77.6%		(40,580)	-17.4%
Total Salaries & Wages	\$	570,000	\$	508,425	89.2%	\$	535,000	\$	441,874	82.6%	\$	66,551	15.1%
. Sta. Sa.aS & Wages	Ψ.	2.0,000	7	200, 123	33.270	Y	233,000	Ψ	1,0, 1	32.070	7	23,331	23.2/0
Staff Benefits	\$	100,000	\$	80,067	80.1%	\$	90.000	\$	63,509	70.6%	\$	16,558	26.1%
Professional Services	Ą	500,000	Ţ	450,378	90.1%	٦	340,000	Ţ	313,838	92.3%	Ţ	136,540	43.5%
		2,500,000					•						
Operating Services				1,437,314	57.5%		1,550,000		1,216,453	78.5%		220,861	18.2%
Travel		100,000		39,502	39.5%		50,000		12,171	24.3%		27,331	224.6%
Utilities		650,000		434,387	66.8%		650,000		425,453	65.5%		8,934	2.1%
Scholarship & Refunds		10,000		8,293	82.9%		4,000		4,140	103.5%		4,153	100.3%
Bond Principal and Expense		1,115,000		514,981	46.2%		1,450,000		615,953	42.5%		(100,972)	-16.4%
Furniture & Equipment		2,764,750		154,465	5.6%		30,000		69,989	233.3%		84,477	120.7%
Items for Resale		1,000			0.0%		1,000			0.0%		_	0.0%
TOTAL	\$	8,310,750	\$	3,627,813	43.7%	\$	4,700,000	\$	3,163,381	67.3%	\$	464,432	14.7%
						_							
<u>CAPITAL</u>													
Construction - State (295)	\$	2,075,000	\$	1,154,197	55.6%	\$	1,325,000	\$	447,819	33.8%	\$	706,378	157.7%
Construction - Non State (483)	Ψ.	13,000,000	7	9,217,327	70.9%	7	10,000,000	7	2,846,370	28.5%	7	6,370,957	223.8%
TOTAL	\$	15,075,000	\$	10,371,525	68.8%	\$	11,325,000	\$	3,294,190	29.1%	\$	7,077,335	214.8%
. 3 // (2		23,073,000		20,0,1,020	30.070	<u></u>	11,020,000	7	3,237,130	23.1/0	7	,,0,7,333	217.0/0



Strategic Plan Draft



YOU BELONG HERE



EVERYONE CAN



COMMUNITY IS OUR MIDDLE NAME



QUALITY EDUCATION IS AFFORDABLE



EXCELLENCE IS OUR CULTURE

- A. Adopt practices that focus on individual needs and emotional well-being of students and employees.
- B. Ensure students, employees, and community members see themselves reflected at TCC.
- C. Increase targeted outreach and recruitment to growing student populations and those underserved by TCC.
- Remove barriers that prevent students from applying, enrolling, and attending class.
- E. Reimagine online and physical spaces as safe, modern, accessible, and accommodating.

- A. Help current and prospective students identify goals early on and develop a clear path to success.
- B. Engage in equity-minded practices that reduce achievement gaps.
- C. Provide personalized service to connect students with resources, tools, technology, and programs.
- D. Retain students along their pathways with continuous engagement.
- E. Engage employees in proactive, intentional learning experiences targeting the needs of the individual and the institution.
- F. Adapt scheduling practices and delivery methods to meet students' needs.

- A. Tell our story to increase awareness, value, and perception of TCC and higher education.
- B. Develop practices to increase environmental sustainability.
- C. Celebrate successes, foster community, and build morale to reinforce winning behaviors.
- D. Be proactive and responsive in addressing the needs of those you serve.
- E. Continually assess, prioritize, and leverage community engagement efforts that build success through education.

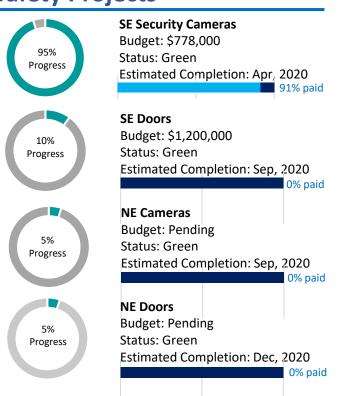
- A. Design programs to fulfill current employment and workforce needs.
- Facilitate bachelor's degree attainment through redesign of the transfer experience.
- C. Ensure students are learning by incorporating practical, relevant concepts and supplementary learning experiences, inside and outside the classroom.
- D. Engage students through the use of high impact practices.
- E. Make decisions that maximize financial responsibility and provide value to students.

- Deliver an excellent and consistent student experience through employee collaboration.
- B. Develop competencies and provide professional development to maximize individual potential and career opportunities.
- C. Engage in meaningful and accessible knowledge-sharing and communication.
- D. Simplify, improve, and document processes with the end user in mind.
- E. Practice continuous improvement and forward-thinking guided by best practices, policy, data, and innovation.



15 Major Projects

Safety Projects



Facilities and Safety Committee **Projects Dashboard**

Total Budget:

\$8,800,000

Budget Remaining:

\$1,148,000

95%

Progress

95%

Progress

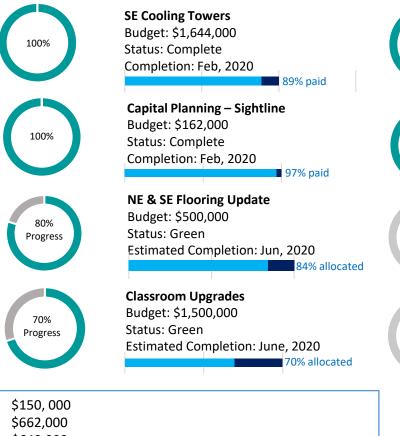
5%

Progress

5%

Progress

Deferred Maintenance Projects



MC Cooling Towers

Budget: \$874,000 Status: Green

Estimated Completion: Apr, 2020: 89% paid

MC Boilers

Budget: \$834,000 Status: Green

Estimated Completion: Apr., 2020: 94% paid

Restroom Remodels Budget: \$750,000 Status: Green

Estimated Completion: Aug, 2020

NE Seminar Center

Budget: pending Status: Green

Estimated Completion: Jun. 2020 0% paid

Completed Projects:


WC Doors MC Student Union Roof: **SE Boilers**

\$640,000



11 Major Projects

Student Success Center




Facilities and Safety Committee Projects Dashboard

Total Budget:

\$9,600,000

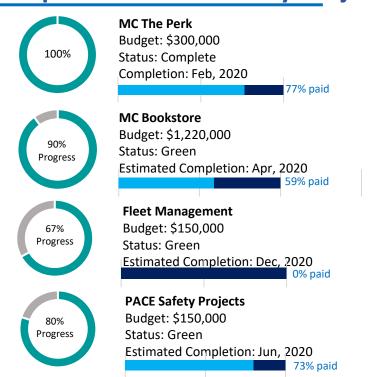
Conference Center Moves



Budget Remaining:

\$6,220,000

Campus Growth & Safety Projects



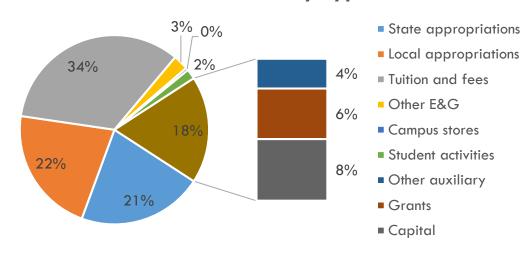
REVENUE DASHBOARD MARCH 2020



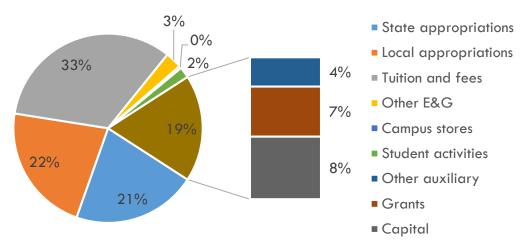
Revenues | Monthly Activity

	<u>Actual</u>	<u>Forecast</u>
Revenue		
E&G	\$ 7.2	\$ 7.9
Auxiliary	\$ 0.6	\$ 0.6
Restricted	\$ 1.6	\$ 1.5
Capital	\$ 0.6	\$ 0.6
	\$ 10.0	\$ 10.6

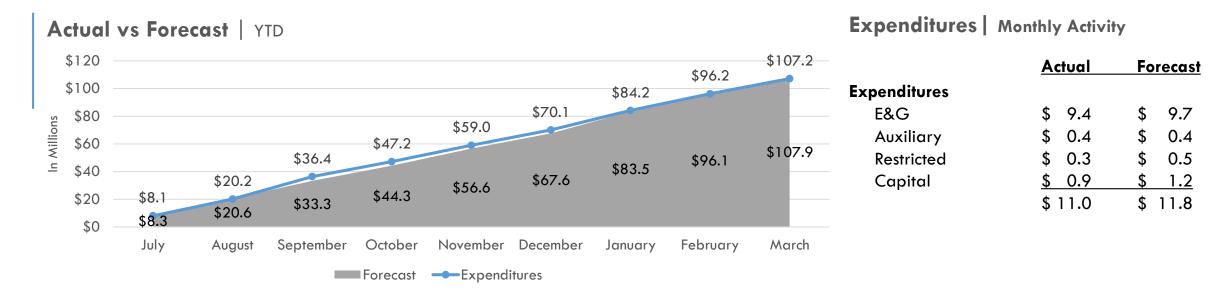
YTD Revenues by Type



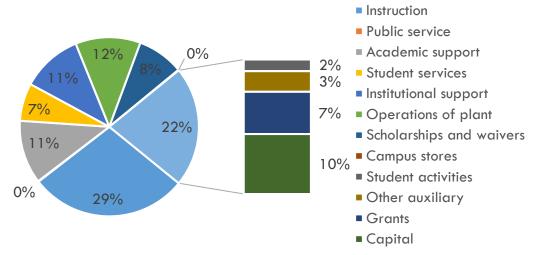
YTD Forecasted Revenues by Type



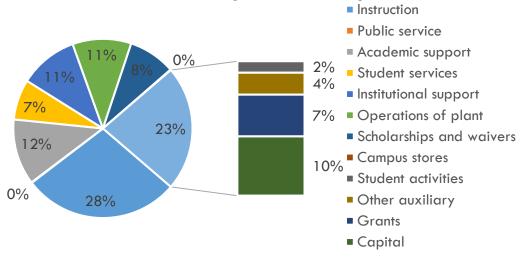
EXPENSE DASHBOARD MARCH 2020







YTD Forecasted Expenditures by Function



CASH MANAGEMENT AND AR DASHBOARD MARCH 2020



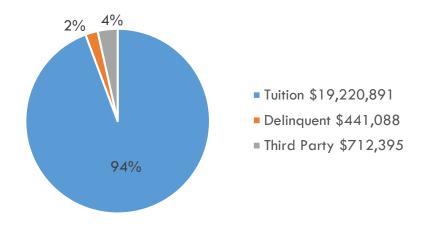
CASH BALANCE

E&G (290)	\$	1,339,255
Construction (295)	\$	804
Restricted (430)	\$	380,794
Construction (483 & 475)	\$	40,282
Auxiliary (706)	\$	199,507
Clearing (750)	\$	1,940,720
Local	\$ 4	43,563,293
Payroll (789)	\$	1,699,965
	\$ 4	49,164,620

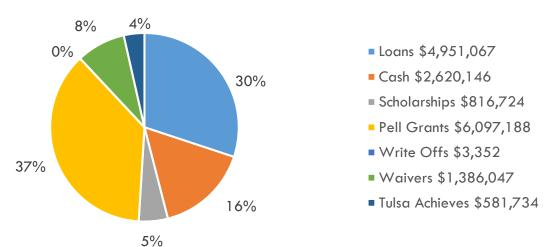
Cash Forecast 06/30/2020 \$39,000,000

Local Forecast 06/30/2020 \$34,000,000

Spring 2020 Student Charges by Type



Spring 2020 Payments by Type





Tulsa Achieves and BluePrint

Featured by Tulsa World, KTUL, KJRH and FOX23

In February, FOX23 did a special report about the opportunity to attend college offered by Tulsa Achieves. The story aired prior to the annual BluePrint event designed to give high school seniors and their families information about the program. The story featured Tulsa Achieves student Robin Nguyen, who graduated in December with an associate degree in Pre-pharmacy at TCC and is headed to the University of Oklahoma's School of Pharmacy debt-free this fall to pursue her Doctor of Pharmacy degree. Tulsa World, Channel 2 and 8 also did stories and interviews leading up to the event.

TCC CFO Named 2020 Achievers Under 40

Featured by Journal Record

Mark McMullen has been selected as Journal Record's Achievers Under 40. He is one of 45 honorees named for the 2020 class. The event, originally scheduled for May, has been postponed.

TCC President Named 2020 Tulsa Tycoon

Featured by Greater Tulsa Reporter

TCC President Leigh Goodson has been named a 2020 Tulsa Tycoon by Junior Achievement of Oklahoma, an organization that focuses on financial literacy, entrepreneurship and work readiness. She was selected for her commitment to business, education and the Tulsa community.

Tulsa Sings! Finalists Performances on TV

Featured by KTUL

Good Day Tulsa had a weekly segment featuring a live performance for all seven finalists for this year's Tulsa Sings!, a vocal competition embedded with Signature Symphony. The pandemic interrupted the segments but the first five are posted on KTUL and Signature Symphony's Facebook.

Snapshot Taken at Tulsa Police Chief Ceremony Captures Historic Moment

Featured by Tulsa World

A photo showing TCC's police chief captured with the chiefs for Tulsa, TPS and OU-Tulsa generated a column in the Tulsa World highlighting the fact that four of Tulsa's largest police departments have chiefs who are African American men.



COVID-19 Related Coverage Study Abroad Impact Featured by KOTV





In early March, TCC's Doug Price talked about TCC's Study Aboard trips planned for the summer and provided context for us with reports about what schools were doing across the state because of the impact of COVID-19 and travel restrictions.

TCC Donates Needed Supplies to Hospitals

Featured by KJRH, Journal Record, KOTV, and FOX23

Two local hospitals – OSU and Hillcrest - thanked TCC publicly on Facebook for donating personal protective equipment from the academic programs. We also received news coverage of the donation including an interview with Provost Angela Sivadon.

Dean of Nursing Jenny Fields, Dean of Allied Health Debbie Batson, Simulation Coordinator Janet Pitt and Metro Campus Provost Angela Sivadon helped collect and distribute.



TCC Moves Summer Classes Online

Featured by Tulsa World, KFAQ and FOX23

President Goodson did an interview with 1170 AM (KFAQ) following TCC's announcement moving summer classes to online and distance learning. It was also picked up by <u>Tulsa World</u> and FOX23.

Two TCC Employees Help Keep Tulsa's Deaf and Hard of Hearing Populations Informed

Featured by KJRH

Glenna Cooper, TCC World Languages department chair, and K.T. Laughlin, a TCC part-time employee and Interpreter Training Program graduate, have been hard at work keeping Tulsa's Deaf and Hard of Hearing populations safe during COVID-19. You may have seen Glenna Cooper at the Tulsa news conferences with City of Tulsa and Tulsa County leaders and health officials. And off-camera is K.T. Laughlin, a key member of the team helping to get the information out for those populations. Both took part in a video shared on Facebook about what they do.

Signature Symphony at TCC Reschedules Concerts

Featured by Tulsa World

Signature Symphony at TCC postponed the remaining concerts for the 2019-2020 season in response to COVID-19 and announced reschedule dates for the three concerts.

TCC Expands WiFi to Parking Lots

Featured by KOTV and FOX23

The use of hotspots to create internet access on the TCC parking lots earned some media coverage from two TV stations. At Metro Campus, it is a combination of public access in lots 1,3, and 4 as well as expansion of the TCC system for lots 5 and 6 and lots 8 and 9 on the Northeast Campus.



TCC Has First-Ever Goldwater Scholar



Featured by KTUL and La Semana

TCC has its first-ever Goldwater Scholar, the most prestigious undergraduate scholarship for the natural sciences, mathematics and engineering in America. Justice Robinson is a Biology major, did an interview with KTUL. She will receive up to \$15K split between two years of study to complete her bachelor's degree education with plans to earn a Ph.D. and conduct research in neurobiology. Robinson credits TCC faculty Melissa Masse, Neil Enis, and Diana Spencer with her success. She is one of five Goldwater Scholars selected from Oklahoma and one of 396 selected from across the country.

TCC Students Named NASA Community College Aerospace Scholars



Brandon Conley and Michelle Echeverri traveled to the Johnson Space Center as part of NASA's Community College Aerospace Scholars (NCAS) Onsite Experience. Conley and Echeverri were selected out of 524 community college students from across the U.S. to be part of the four-day workshop. While at NASA, students worked as teams to develop and test a prototype rover, form a company infrastructure, manage a budget, and develop communications and outreach. They also learned about NASA internships and toured NASA's unique facilities.

Besty DeVos Talks TCC During Congressional Hearing

During talk about the Department of Education budget, Secretary of Education was talking about Second Chance Pell Grants for incarcerated individuals. She talked about the impact it has on the individuals and society and mentioned her hope to make the Second Chance Pell Program a permanent one. DeVos cited her visit to three prisons last summer and specifically mentioned TCC by name and experience at seeing the men graduate with associate degrees and certificates. The comments were followed by Congressman Tom Cole complimenting TCC, saying the College does outstanding work.

TCC 50 Notable Alumni



CHIEF JEREMY MOORE, M.P.A. Fire Chief, City of Broken Arrow Graduated: 1997





DEBBI GUILFOYLE, ED.D.Executive Director, Crosstown Learning Center, Inc.
Attended: 1970; 1990–98, 2011









PRESIDENT'S HIGHLIGHTS



NOTABLE ALUMNI

BYRON BIGHORSE

CEO, Osage Casinos Graduated: 2012







DANI MOORE

Retired Drilling Engineer Attended: 1971-73







NOTABLE ALUMNI

JOSEPH DIGGES, DDS

Retired Dentist Graduated: 1993







GLENNA K. COOPER

TCC Assistant Professor & Department Faculty Chair Was one of the first Deaf people to attend TCC Graduated: 2004









JAMES E. JONES, PHARM.D.

Market Health and Wellness Director, Walmart Graduated: 2010







ROSE LYNCH

Consultant. (TCC JKC recipient) Graduated: 2008







NOTABLE ALUMNI

TIM BART, MEd

Principal, Burlington, OK Attended: 1985-86







NOTABLE ALUMNI

JACKIE KOURI

Retired, Senior Director of Information Technology with MCI WorldCom Attended: 1973













GAYLE VANTREASE, M.A. College Professor, McLennan Community College;

College Professor, McLennan Community College Adjunct Instructor, Baylor University Graduated: 1992



