



**FALL2024** 

## **TCC WEST CAMPUS** STUDENT PROFILE

**30%** First-Time Students



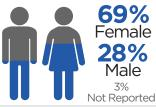
**36%** Full-Time



64% Part-Time



**223** HS Dual Credit Students



**69%** Female 28% Male



Students Received

**\$636,187** in Federal Grants

White (52.9%) Two or more (16.3%) Hispanic/Latinx (14.3%)

American Indian (6.1%)


Black (4.5%)


Asian (2.8%)

Interna'l Non-resident (1.9%)

Not Reported (1.9%)

Native Hawaiian/Pacific Islander (0.1%)





Numbers based on students who took at least one course at this campus